Exeter Pool Statistics



Swimming Lessons

Year	Participants				
2015	174				
2016	178				
2017	171				



2017 Lessons



- South Huron Resident 91%
- Non Resident 9%

2016 Lessons

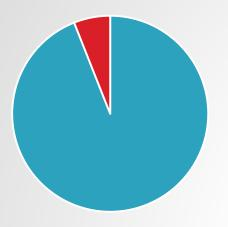


- South Huron Resident 95%
- Non Resident 5%

- We had a total of 171 swimmers in lessons
- 156 of those swimmers were residents of South Huron making up 91%
- 5 of those swimmers participated in two sessions throughout the summer

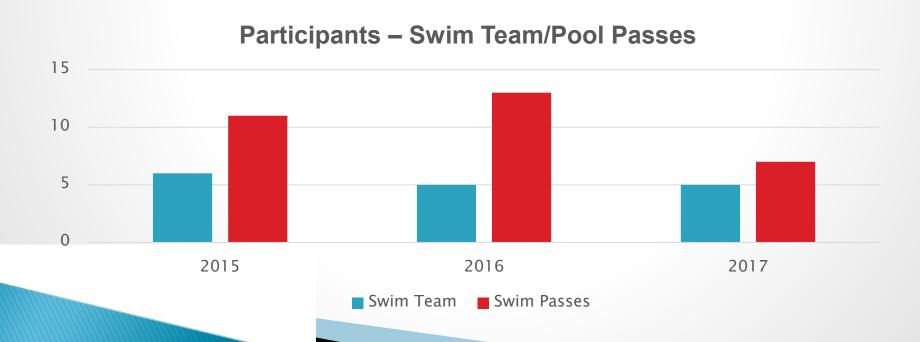
- We had a total of 178 swimmers in lessons
- 169 of those swimmers were residents of South Huron making up 95%
- 8 of those swimmers participated in two sessions throughout the summer

2015 Lessons



- South Huron Resident 94%
- Non Resident 6%

- We had a total of 174 swimmers in lessons
- 164 of those swimmers were residents of South Huron making up 94%
- 3 of those swimmers participated in two sessions throughout the summer

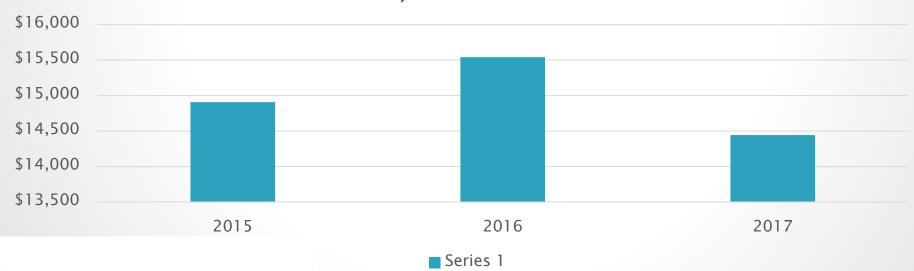


Revenue

Lessons, Swim Team and Pool Passes

Year	Revenue				
2015	\$14,909.32				
2016	\$15,541.28				
2017	\$14,444.49				

Revenue – Lessons, Swim Team and Pool Passes



Public Swim

2015 – 1,356 Participants

2016 - 1,396 Participants

2017 - 1,205 Participants

Public Swim Revenue

YEAR	Public S	Public Swim Revenue				
2015	\$	3,601.12				
2016	\$	3,706.81				
2017	\$	3,199.10				

Public Swim Revenue



*Please note that revenue is pre-tax. Numbers do not include the participants enjoying sponsored swims noted on the next slide

Sponsored Public Swims

Sponsored Public Swim Participants

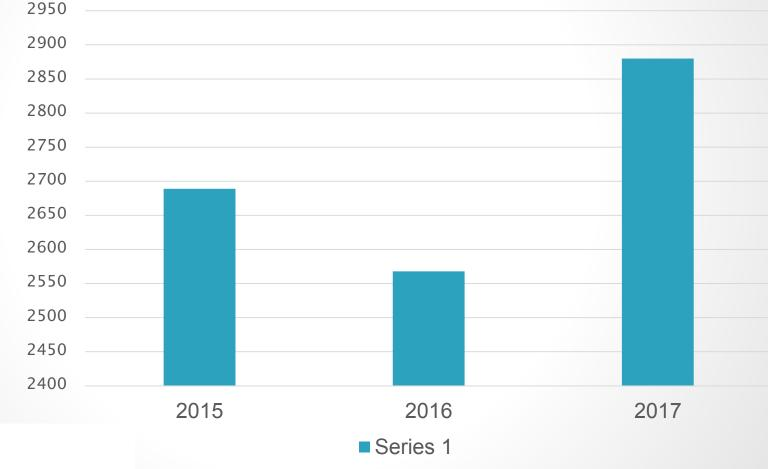


2016 – 2,568 Participants

2017 – 2,880 Participants

*Please note that participation numbers include the partnership with South Huron Playground Program.

Tim Horton's, Exeter Lioness Club and area business sponsor public swims.

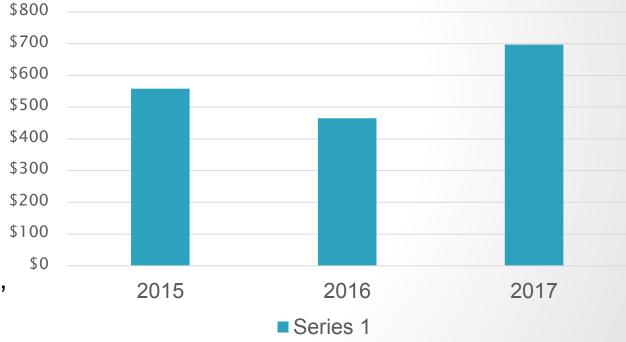


Pool Rentals

YEAR	Pool R	Pool Rentals				
2015	\$	557.52				
2016	\$	464.60				
2017	\$	696.90				

The pool is rented for birthday parties, family reunions, team parties, end of school celebrations and other special events

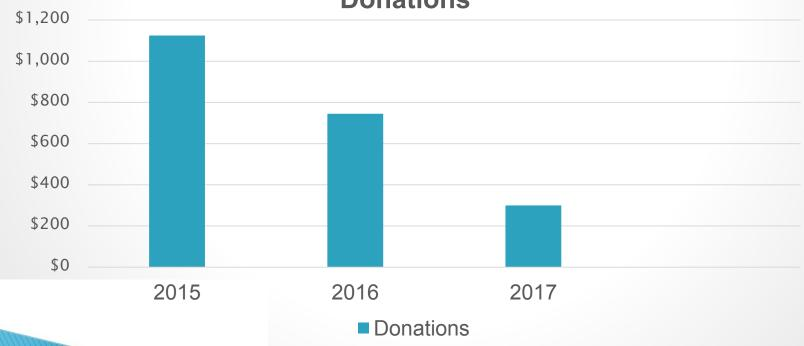
Pool Rental Revenue



Donations

YEAR	Dona	Donations				
2015	\$	1,125.00				
2016	\$	743.98				
2017	\$	300.00				

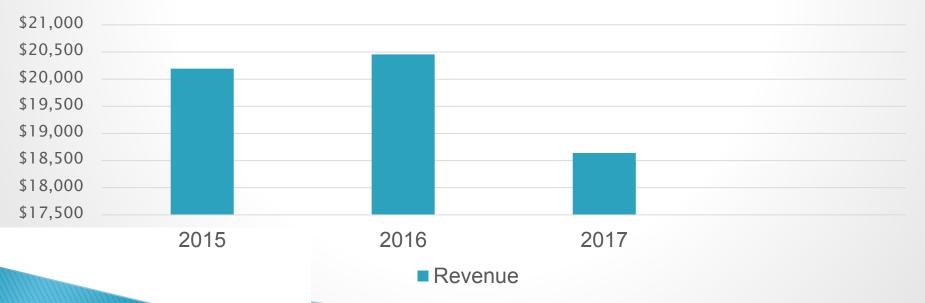
Donations



Total Revenue

Exeter	Pool R	evenues								
YEAR	Lessons		Public Swim Revenue		Pool Rentals		Donations		Total	
2015	\$	14,909.32	\$	3,601.12	\$	557.52	\$	1,125.00	\$	20,192.96
2016	\$	15,541.28	\$	3,706.81	\$	464.60	\$	743.98	\$	20,456.67
2017	\$	14,444.49	\$	3,199.10	\$	696.90	\$	300.00	\$	18,640.49

Overall Pool Revenues



Impacts to Revenue Stream

- Due to staffing challenges, all advanced lifeguarding classes were held at the Kirkton-Woodham Swimming Pool during the summer of 2017. This partnership has worked well throughout the years to accommodate youth who wish to pursue a future position in the aquatics field
- Participation numbers is public swim were down due to the abnormal cooler weather conditions experienced this summer
- In 2017, the Aqua Fit program was cancelled due to lack of participation. Individuals noted that the water was too cool to enjoy the program